

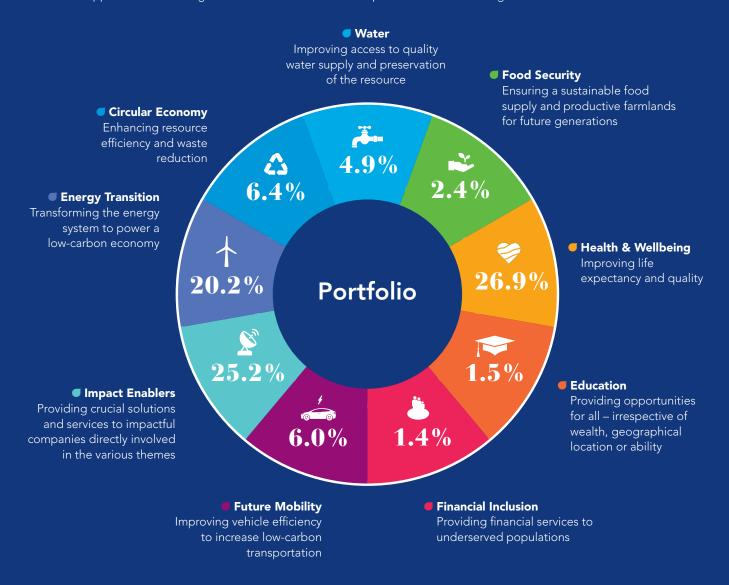
Quarterly Impact Report Q1 2021



The Federated Hermes Impact Opportunities Fund is a high-conviction global equity strategy with a bold objective. It aims to generate long-term outperformance by investing in companies succeeding in their core purpose: to generate value by creating positive and sustainable change that addresses the underserved needs of society and the environment. In this way, it focuses on tomorrow's leading companies, today.

Exposure by impact theme

A thematic approach: our holdings fit into one or more of nine impact themes that are aligned with the SDGs.



Source: Federated Hermes, as at 31 December 2020. Note: as at 31 December 2020, 3.4% of our exposure was not directly related to any of our nine impact themes, while 1.8% was held as cash.

This document does not constitute a solicitation or offer to any person to buy or sell any related securities or financial instruments. The value of investments and income from them may go down as well as up, and you may not get back the original amount invested. Any investments overseas may be affected by currency exchange rates. Past performance is not a reliable indicator of future results and targets are not guaranteed.

THEMATIC FOCUS:

Introducing the Federated Hermes Impact Database

In our view, it is imperative that all investee companies generate a positive impact that can be measured quantitatively, as well as qualitatively. As such, we invested considerable time and resource in the second half of 2020 to create our proprietary Impact Database, which enables us to quantify the impact of companies held within our portfolio. The Database also provides a clear framework for us to assess companies on our watchlist.

Why?

After looking at the tools available in the market to analyse impact data, we did not believe that any one provider had the depth of understanding and granularity we required at a company level. Indeed, the majority of pre-existing tools used aggregate modelling and artificial intelligence (AI) insights that, while impressive, at times yielded inaccurate and incomplete results for individual companies.

Building the Impact Database¹

In building our database, we have used traditional equity research methods, in combination with impact modelling techniques. As well as leveraging our expertise as impact investors at the international business of Federated Hermes, we used an external consultant to help aggregate data from company, sector and impact industry reports.

The Impact Database process:



Most relevant metrics chosen to assess a company's impact depending on industry, products and operations.



20

carefully chosen impact metrics, which have been grouped into



'Operationsbased' metrics may be chosen to assess company impact.

1 1 relevant themes are used to capture the impact of all the companies in which we invest.

Reporting our portfolio's impact

We have carefully chosen 20 impact metrics, which have been grouped into 11 relevant themes. They are used to capture the impact of all the companies in which we invest.

Some themes may include solutions and operations-based metrics, such as Climate Change which looks at both operations metrics for carbon emissions and solutions metrics for emissions avoided; whereas Gender Equality currently only contains operations based metrics. Nevertheless, all portfolio companies are assessed using at least one solutions-based metric and one operations-based metric.

Assessing the impact of companies at such a granular level with quantifiable outcomes allows us to achieve two important objectives. First, it allows us as investors to trace and account for each investment, providing a means through which we can monitor a company and ensure its impact intentionality as a business. Secondly, it provides our clients with a quantifiable indication of how their capital allocation is helping achieve positive impact, as aligned to the 17 UN Sustainable Development Goals. The end result means we are able to report to our clients on the overall impact of our portfolio, as well as the impact of individual holdings.

What is the difference between solutions-based and operations-based metrics?



Operations-based metrics relate to a company's operations.

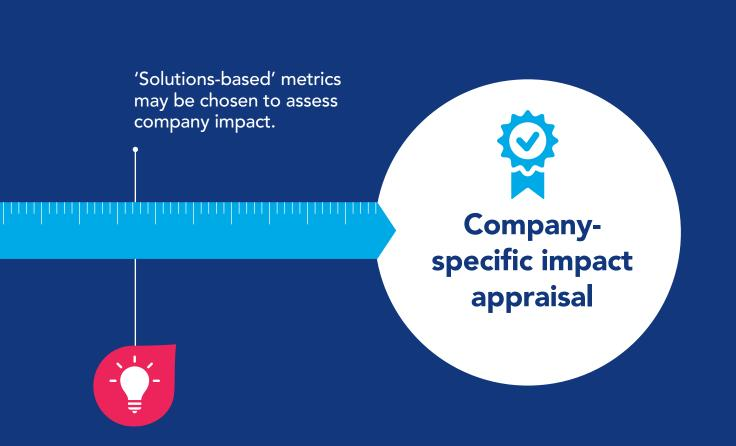
Examples include impact data like scope 1 and scope 2 carbon emissions, waste produced in operations, or share of women in management positions.



Solutions-based metrics relate to the specific outcomes a company is looking to provide.

For example, the impact of a company looking to decarbonise heavy-duty motive might be measured by looking at the carbon emissions avoided through use of the company's technology (CO₂ MT).

Operations-based metrics are generally relevant for all companies held and are often dependent on some level of company disclosure. Solution-based metrics differ; every company is unique and a thorough understanding of business models is therefore required to accurately appraise impact.



¹ As it stands, the database calculates the impact our portfolio had in the calendar year 2019. We are in the process of rolling this analysis forward to calculate impact for the calendar year 2020, as each of our investee companies start to publish their annual earnings and sustainability reports. We expect to be able to report to clients on the 2020 impact of our portfolio by the end of June.

The impact of our portfolio

Total company level impact of stocks held, 2019 highlights

Using our proprietary Federated Hermes Impact Database, we are able to present our impact data on an aggregated, crosscompany basis. Put simply, it depicts our estimation of the total impact that the companies in which we are invested have delivered in 2019. As aforementioned, our database draws on data from company, sector and impact industry reports. Once each of our investee companies publish their annual earnings and sustainability reports, we will be able to update our figures to reflect 2020.

of CO₂ avoided, with only



Average female manager and board representation

and

respectively

people given financial access



SDG enabling R&D funded (excluding Healthcare)





lives extended



Healthcare R&D funded



of waste recycled (through product solutions) plus a further

through recycling programs in operations

life sciences lab budgets fully exhausted

of food waste avoided



Source: Federated Hermes, as at 31 December 2019. Note: The Impact Opportunities portfolio has been harmonised for calendar year impact.

Impact achieved by capital deployed

As well as producing company-level impact, our database allows us to report on the impact of our Fund's assets under management. Put simply, we scale the metrics to demonstrate the impact accomplished through the capital we deploy – approximately \$450m as at 31 December 2020 – on behalf of our clients, thereby reflecting our ownership of each company held in our Fund. As discussed previously, the data used represents company, sector and impact industry reports from 2019 while we await the publication of 2020 reports.

27.9k MT

CO₂ avoided, with only

2.7k MT released



Average female manager and board representation

 $\mathbf{^{f}28.8}\%$

28.5%

respectively*

4.7k

financial access



\$2.4m

SDG enabling R&D funded (excluding Healthcare)





704.6k m³

of water saved v

68.4k



153k

patients treated and

7k

lives extended



266
students educated

\$3.5m
Healthcare R&D funded



1.1k tons

of waste recycled (through product solutions) plus a further

201

through recycling programs in operations

11

life sciences lab budgets fully exhausted



3.6k MT

of food waste avoided

2.5



hectares of forest protected

*This metric is based on an average, and therefore does not change when scaled.

Source: Federated Hermes, as at 31 December 2019. Note: The Impact Opportunities portfolio has been harmonised for calendar year impact.





Itron is a Global leader in energy efficiency technology, offering innovative products to optimise energy and water resource management.

Impact theme: Energy Transition



Compared to a traditional grid, an active grid – which leverages the Internet of Things (IoT) to better match supply with demand and monitor inefficiencies/outages – can reduce electricity usage by 12%.² The active grid will increasingly draw focus through the energy transition, as demand for electricity rises due to vehicle and home electrification.

Our holding, Itron, is a leader in this market. The company provides hardware and software solutions that are critical tosmart and active grid management, with a product offering that is focused on improving resource efficiency.

Powering energy efficiency through the smart/active grid

Itron derives 100% of its income from resource management hardware and software deployed in energy (60%), water (20%) and gas (20%). The company has three key product areas, which together accounted for 66% of its revenue base in 2019:³

- Smart/Active Meters (40%): Itron manufactures both smart and active meters: the former use a oneway communication model; the latter use two-way communication, meaning the operator is able to both monitor and communicate with the end-point meter.
- On-Grid Hardware (11%): The company's offering includes automated distribution equipment and monitoring kits.
- Software and Analytics (15%): Itron is focused on management software, which is sold into the utilities sector to optimise grid operations.

In the US, Itron holds a 50% market leading share in communicating meters, and a 30% market leading share in on-grid hardware and management software. With respect to the company's future prospects, Itron's continued spend on research and development is encouraging.

The real economic and environmental cost of grid inefficiency

Inefficiency across the grid is a costly affair, both economically and environmentally.

Faulty equipment wastes around 5% of electricity generated in the US⁴, while out-of-service end points that are left connected are similarly troublesome. Itron identified that for one client, inactive metering was wasting around 456GW of electricity annually, which is equivalent to the yearly electricity consumption of 54,000 homes⁵.

The grid is also not particularly resilient, despite representing vital infrastructure for millions of people. It is vulnerable in the event of natural disasters, which are becoming more prevalent thanks to climate change.

By allowing operators to identify faults more efficiently, the equipment produced by Itron directly improves recovery times and, in turn, saves energy. In 2019, Itron's solutions meant 3.5m metric tonnes of CO_2 emissions were avoided.⁶

2019 impact measurement highlights for Itron:

3.5m MT of CO₂ avoided, with
1.7k MT CO₂

301 MT of waste recycled with 416 MT of waste generated


female board representation
with 43% female management representation

Funding of \$202m

to SDG enabling research
and development (R&D)



92.6k m³
of water saved with 11.4k m³used



Xylem is one of the biggest water technology companies in the world, providing a full suite of solutions across the water cycle – from smart water infrastructure analytics to water treatment.



Impact theme: Water

It is estimated that around three in 10 people worldwide currently lack access to safe drinking water, with six in 10 having no access to safely managed sanitation services.⁷

And while demand for fresh water is rising due to population growth, industrial expansion and increased agricultural development, availability is declining. Experts have warned of a 'water crisis' by 2040.8

A large part of the problem here is the resilience of water infrastructure. While in developed markets inadequate funding means aging pipes are beginning to leak, in emerging markets water systems remain underdeveloped.

Then there is the issue of wastewater. Lack of treatment creates dangerous water pollution, while transporting and treating water using inefficient, outdated equipment results, globally, in more than 86m metric tons of electricity-related emissions – the equivalent of 9.7bn tons of gasoline.

Our holding, Xylem, generates a far-reaching impact by offering unique and innovative solutions that encompass all stages of the water cycle.

'Let's solve water': innovation and emerging markets water infrastructure

We see Xylem's product range, which is focused entirely on water technologies, as addressing a number of issues aligned to the UN SDGs.

Two things really stand out about Xylem's proposition. First, the company is a clear leader in water management technology, bringing innovation to market since acquiring smart-metering company, Sensus, in 2016. See, for example, Xylem's offering in sensors and data analytics, which allows users to identify leaks more quickly and optimise water use. Xylem also created the world's first large-scale ultraviolet/chlorine process, which is being used to turn wastewater to drinking water in Los Angeles.

Secondly, the company are helping to build new water infrastructure in emerging markets – which accounted for 21% of Xylem's sales in 2020 – through local partnerships with the likes of universities and non-governmental organisations (NGOs).

Xylem's impact therefore goes beyond the utilities and industrial sectors, which together accounted for 85% of the company's sales in 2020. We see Xylem as having the ability to empower communities and transform the lives of millions

Leading by example

Reducing the environmental impact of products such as pumps and mixers is a key area of focus for Xylem.

But Xylem have also set goals to improve the environmental impacts of their own operations. For the five-year period to 2019, the company achieved a 20% reduction in water use intensity and a 28% reduction in greenhouse gas emissions. Targets for 2025 include reaching 100% renewable energy and 100% process water recycling at major facilities.

In addition, Xylem's Carbon Disclosure Project (CDP) scores have improved from 2017, when the company was awarded a 'C' for Climate Change Disclosure and a 'B' for Water Security Disclosure. Xylem now scores an 'A-' in both areas, respectively¹⁰.

2019 impact measurement highlights for Xylem:

 $\begin{array}{c} \textbf{40.0k MT} \\ \text{of CO}_2 \text{ avoided with} \\ \textbf{10.3k MT} \\ \text{emitted} \end{array}$

22.2k MT and of waste recycled with of waste generated

18% female board representation with 24% female management representation

Funding of

\$191m to SDG enabling research and development (R&D)



 $\begin{array}{c} 520m\ m^3 \\ \text{of water saved with} \end{array}$

Endnotes:

- ² As reported by the American Council for an Energy-Efficient Economy
- ³ Please note, we argue that Itron's 'Device Solutions' division which accounted for 34% of 2019 sales had minimal to no discernible impact. This is because it supplies non-communicating meters, which play no role in the smart or active grid, and therefore have very limited implications for resource efficiency. It is worth noting that this division is in decline, having accounted for +45% of revenues in 2017, a trend which looks set to continue.
- ⁴ See https://www.eia.gov/tools/fags/fag.php?id=105&t=3
- ⁵ Source: Commonwealth Edison (ComEd), performance metrics 2018.
- ⁶ Source: Federated Hermes, as at 31 December 2019. Note: The Impact Opportunities portfolio has been harmonised for calendar year impact.
- ⁷ (Xylem Sustainability Report 2019).
- ⁸ See: http://safcei.org/wp-content/uploads/2015/06/Anglican-Water-Rio+20-.pdf.
- 9 See: <u>https://www.business-standard.com/article/international/water-crisis-looms-large-in-pakistan-may-face-absolute-scarcity-by-2040-121032200050 1.html</u>
- ¹⁰ See: https://www.xylem.com/siteassets/sustainability/2019/xylem-2019-sustainability-report.pdf.
- ¹¹ See: https://www.cdp.net/en/responses/36718



International

Federated Hermes

Federated Hermes is a global leader in active, responsible investing.

Guided by our conviction that responsible investing is the best way to create long-term wealth, we provide specialised capabilities across equity, fixed income and private markets, multi-asset and liquidity management strategies, and world-leading stewardship.

Our goals are to help people invest and retire better, to help clients achieve better risk-adjusted returns, and to contribute to positive outcomes that benefit the wider world.

All activities previously carried out by Hermes now form the international business of Federated Hermes. Our brand has evolved, but we still offer the same distinct investment propositions and pioneering responsible investment and stewardship services for which we are renowned – in addition to important new strategies from the entire group.

Our investment and stewardship capabilities:

- Active equities: global and regional
- Fixed income: across regions, sectors and the yield curve
- Liquidity: solutions driven by four decades of experience
- Private markets: real estate, infrastructure, private equity and debt
- Stewardship: corporate engagement, proxy voting, policy advocacy

For more information, visit www.hermes-investment.com or connect with us on social media: in





For professional investors only. This is a marketing communication. This document does not constitute a solicitation or offer to any person to buy or sell any related securities, financial instruments or products; nor does it constitute an offer to purchase securities to any person in the United States or to any US Person as such term is defined under the US Securities Exchange Act of 1933. It pays no regard to an individual's investment objectives or financial needs of any recipient. No action should be taken or omitted to be taken based on this document. Tax treatment depends on personal circumstances and may change. This document is not advice on legal, taxation or investment matters so investors must rely on their own examination of such matters or seek advice. Before making any investment (new or continuous), please consult a professional and/or investment adviser as to its suitability. All figures, unless otherwise indicated, are sourced from Federated Hermes. All performance includes reinvestment of dividends and other earnings.

Federated Hermes Investment Funds plc ("FHIF") is an open-ended investment company with variable capital and with segregated liability between its sub-funds (each, a "Fund"). FHIF is incorporated in Ireland and authorised by the Central Bank of Ireland ("CBI"). FHIF appoints Hermes Fund Managers Ireland Limited ("HFMIL") as its management company. HFMIL is authorised and regulated by the CBI.

Further information on investment products and any associated risks can be found in the relevant Fund's Key Investor Information Document ("KIID"), the prospectus and any supplements, the articles of association and the annual and semi-annual reports. In the case of any inconsistency between the descriptions or terms in this docume and the prospectus, the prospectus shall prevail. These documents are available free of charge (i) at the office of the Administrator, Northern Trust International Fund Administration Services (Ireland) Limited, Georges Court, 54- 62 Townsend Street, Dublin 2, Ireland. Tel (+ 353) 1 434 5002 / Fax (+ 353) 1 531 8595; (ii) at https://www. hermes-investment.com/ie/; (iii) at the office of its representative in Switzerland (ACOLIN Fund Services AG, Leutschenbachstrasse 50, CH-8050 Zurich www.acolin.ch). The paying agent in Switzerland is NPB Neue Privat Bank AG, Limmatquai 1/am Bellevue, P.O. Box, CH-8024 Zurich.

Issued and approved by Hermes Fund Managers Ireland Limited ("HFMIL") which is authorised and regulated by the Central Bank of Ireland. Registered address: The Wilde, 53 Merrion Square, Dublin 2, Ireland. HFMIL appoints Hermes Investment Management Limited ("HIML") to undertake distribution activities in respect of the Fund in certain jurisdictions. HIML is authorised and regulated by the Financial Conduct Authority. Registered address: Sixth Floor, 150 Cheapside, London EC2V 6ET. Telephone calls will be recorded for training and monitoring purposes. Potential investors in the United Kingdom are advised that compensation may not be available under the United Kingdom Financial Services Compensation Scheme

In Australia: This document is distributed by Federated Investors Australia Services Limited (FIAS) and directed at 'Wholesale Clients' only. Any investment products referred to in this document are only available to such clients. FIAS is registered by the Australian Securities & Investments Commission. Registered address: Melbourne,

In Singapore: This document and the information contained herein shall not constitute an offer to sell or the solicitation of any offer to buy which may only be made at the time a qualified offeree receives a Federated Hermes Investment Funds Public Limited Company prospectus, as supplemented with the global supplement, the relevant fund supplement, and the relevant Singapore supplement (the "prospectus"), describing the offering and the related subscription agreement. In the case of any inconsistency between the descriptions or terms in this document and the prospectus, the prospectus shall control. Securities shall not be offered or sold in any jurisdiction in which such offer, solicitation or sale would be unlawful until the requirements of the laws of such jurisdiction have been satisfied. For the avoidance of doubt, this document has not been prepared for delivery to and review by persons to whom any offer of units in a scheme is to be made so as to assist them in making an investment decision. This document and the information contained herein shall not constitute part of any information memorandum. Without prejudice to anything contained herein, neither this document nor any copy of it may be taken or transmitted into any country where the distribution or dissemination is prohibited. This document is being furnished on a confidential basis and solely for information and may not be reproduced, disclosed, or distributed to any other person. This document has not been reviewed by the Monetary Authority of Singapore

In Spain: The information contained herein refers to a sub-fund (the "Sub-Fund") of Federated Hermes Investment Funds plc (the "Company"), a collective investment scheme duly registered with the Spanish Securities Market Commission ("CNMV") under number 1394, the website www.cnmv.es may be consulted for an updated list of authorised distributors of the Company in Spain (the "Spanish Distributors"). This document only contains brief information on the Sub-Fund and does not disclose all of the risks and other significant aspects relevant to a potential investment in the Sub-Fund. Any investment decision must be based solely on the basis of careful consideration and understanding of all information contained in the Company's latest prospectus, key investor information document ("KIID") and the latest half-yearly and audited yearly reports. The Spanish Distributors must provide to each investor, prior to that investor subscribing for shares of a Sub-Fund, a copy the KIID translated into Spanish, and the latest published financial report. All mandatory official documentation shall be available through the Spanish Distributors, in hard copy or by electronic means, and also available upon request. It is advisable to obtain further information and request professional advice before making an investment decision. BD007607 0010670 04/20